NASDAQ:PPTA

TSX:PPTA





### FORWARD-LOOKING STATEMENTS

Information and statements contained in this presentation that are not historical facts are "forward-looking information" or "forward-looking statements" (collectively, "Forward-Looking Information") within the meaning of applicable Canadian securities legislation and the United States Private Securities Litigation Reform Act of 1995. We use words such as "may," "would," "could," "should," "will," "likely," "expect," "anticipate," "believe," "intend," "plan," "forecast," "outlook," "project," "estimate" and similar expressions suggesting future outcomes or events to identify forward-looking statements or forward-looking information. Forward-Looking Information includes, but is not limited to, information concerning the business of Perpetua Resources Corp. (the "Company"), the Stibnite Gold Project (the "Project"), including but not limited to statements with respect to results of the FS (as defined below); disclosure regarding possible events, conditions or financial performance that is based on assumptions about future economic conditions and courses of action; next steps and courses of action including the prospects and timing of successfully securing project financing on acceptable terms, or at all; environmental clean up actions by us and our contractors; ongoing funding and anticipated liquidity; our ability to comply with and obtain permits related to the Stibnite Gold Project; actions to be taken by the USFS, the Department of Defense, the State of Idaho and other government agencies and regulatory bodies; our ability to successfully implement and fund the Project and the occurrence of the expected benefits from the Project; timing of anticipated milestones related to the Project; predictions regarding improvements to water quality, water temperature, and fish habitats and other environmental conditions at the site, including with respect to process and timing of such improvements; reduction of the Project footprint and the anticipated benefits and other effects thereof; our ability to successfully implement the Project and the occurrence of the expected benefits from the Project, including contributions to the workforce, national security and clean energy transition; our and Ambri, Inc.'s ("Ambri") ability to perform under the supply agreement described in this presentation, which agreement is subject to certain conditions, including completion of the permitting process for the Project, commencement of commercial production of antimony, identification of one or more refiners to transform our antimony concentrate into antimony metal, and mutual agreement on certain material terms, including volume and pricing; the anticipated economic, environmental and other benefits of the Project; the viability of the Project; development and operating costs in the event that a production decision is made; success of exploration, development and environmental protection, closure and remediation activities; permitting time lines and requirements for additional capital; requirements for additional water rights and the potential effect of proposed notices of environmental conditions relating to mineral claims; risks and opportunities associated with the Project; planned exploration and development of properties and the results thereof; planned expenditures, production schedules and budgets and the execution thereof. Statements concerning mineral resource and mineral reserve estimates may also constitute Forward-Looking Information to the extent that they involve estimates of the mineralization that may be encountered if the Project is developed. In preparing the Forward-Looking Information herein, the Company has applied several material assumptions, including, but not limited to, assumptions that the full amount of the Defense Production Act award will be funded on the expected timeline; that we will be able to obtain sufficient funding to finance permitting, pre-construction and construction of the Project and that all requisite information will be available in a timely manner; the exchange rates for the U.S. and Canadian currencies will be consistent with the Company's expectations; that the current exploration, development, environmental and other objectives concerning the Project can be achieved and that its other corporate activities will proceed as expected; that the current price and demand for gold and antimony will be sustained or will improve; that general business and economic conditions will not change in a materially adverse manner and that all necessary governmental approvals for planned activities on the Project will be obtained in a timely manner and on acceptable terms; that permitting and operations costs will not materially increase; the continuity of the price of gold and other metals, economic and political conditions and operations; and the assumptions set out in the FS. Forward-Looking Information involves known and unknown risks, uncertainties and other factors which may cause the actual results, performance or achievements of the Company to be materially different from any future results, performance or achievements expressed or implied by the Forward-Looking Information. Such risks and other factors include, among others, the industry-wide risks and project-specific risks identified in the FS; operations and contractual obligations; changes in exploration programs based upon results of exploration; changes in estimated mineral reserves or mineral resources; future prices of metals and minerals; availability of personnel and equipment; equipment failure; accidents, effects of weather and other natural phenomena and other risks associated with the mineral exploration industry; environmental risks, including environmental matters under US federal and Idaho rules and regulations; impact of environmental remediation requirements and the terms of existing and potential consent decrees on the Company's planned exploration and development activities on the Project; certainty of mineral title; community relations; delays in obtaining governmental approvals or financing; the Company's dependence on one mineral project; the nature of mineral exploration and mining and the uncertain commercial viability; the Company's lack of operating revenues; governmental regulations and the ability to obtain necessary licenses and permits; risks related to prior unregistered agreements, transfers or claims and other defects in title to mineral projects; currency fluctuations; changes in environmental laws and regulations and changes in the application of standards pursuant to existing laws and regulations; risks related to dependence on key personnel; risks to employee health and safety and a slowdown or temporary suspension of operations in geographic locations impacted by an outbreak of disease; estimates used in budgeting and financial statements proving to be incorrect; risks related to unforeseen delays in the permitting process (including, but not limited to, future US government shutdowns); risks related to opposition to the Project; risks related to increased or unexpected costs in operations or the permitting process; risks that necessary financing will be unavailable when needed on acceptable terms, or at all; risks related to the outcome of litigation and potential for delay of the Project, as well as those factors discussed in the Company's public disclosure record. Although the Company has attempted to identify important factors that could affect the Company and may cause actual actions, events or results to differ materially from those described in Forward-Looking Information, there may be other factors that cause actions, events or results not to be as anticipated, estimated or intended. There can be no assurance that Forward-Looking Information will prove to be accurate, as actual results and future events could differ materially from those anticipated in such statements. Because it is not possible to predict or identify all such factors, this list cannot be considered a complete set of all potential risks or uncertainties. Accordingly, readers should not place undue reliance on Forward-Looking Information. For further information on these and other risks and uncertainties that may affect the Company's business and liquidity, see the "Risk Factors" and "Management's Discussion and Analysis of Financial Condition and Results of Operations" sections of the Company's filings with the SEC, are available at www.sec.gov and with the Canadian securities regulators, which are available at www.sedar.com. Except as required by law, the Company expressly disclaims any obligation to update the Forward-Looking Information herein.



### CAUTIONARY NOTE & TECHNICAL DISCLOSURE

The presentation has been prepared by Perpetua Resources management and does not represent a recommendation to buy or sell these securities. Investors should always consult their investment advisors prior to making any investment decisions. All references to "dollars" or "\$" shall mean United States dollars unless otherwise specified.

The material scientific and technical information in respect of the Stibnite Gold Project in this presentation, unless otherwise indicated, is based upon information contained in the technical report titled "Stibnite Gold Project, Feasibility Study Technical Report, Valley County, Idaho" dated effective December 22, 2020, and issued January 27, 2021 (the "FS" or "2020 Feasibility Study"). The 2020 Feasibility Study was prepared in accordance with National Instrument 43-101 - Standards of Disclosure for Mineral Projects ("NI 43-101"). NI 43-101 is a rule developed by the Canadian Securities Administrators that establishes standards for all public disclosure an issuer makes of scientific and technical information concerning mineral projects. These standards differ from the mining property disclosure rules specified in Subpart 1300 of Regulation S-K under the United States Securities Act of 1933 ("Subpart 1300") promulgated by the SEC. Accordingly, information concerning mineral deposits from the 2020 Feasibility Study set forth herein may not be comparable with information made public by companies that report in accordance with U.S. standards.

The Company has issued its inaugural Technical Report Summary (the "TRS"), dated as of December 31, 2021, and amended as of June 6, 2022, developed for the Stibnite Gold Project in accordance with the mining property disclosure rules specified in Subpart 1300 promulgated by the SEC. The TRS summarizes, in accordance with the mining property disclosure rules specified in Subpart 1300, the FS, which was completed under NI 43-101, with the following notable differences between the FS and the TRS:

- The TRS Mineral Resource estimates were developed based on a gold price of \$1,500/oz versus the \$1,250/oz gold price assumed for the FS. The change in gold price results from higher trailing average gold prices at the date of preparation for the respective reports.
- The Measured Mineral Resources in the FS were reclassified to Indicated Mineral Resources in the TRS due to differences in Subpart 1300 versus NI 43-101 Mineral Resources classification guidelines.
- The Proven Mineral Reserves from the FS were reclassified as Probable Mineral Reserves for the TRS resulting from the reclassification of the Measured Mineral Resources to Indicated Mineral Resources due to differences in Subpart 1300 versus NI 43-101 Mineral Resources classification guidelines.
- The TRS is classified as a Preliminary Feasibility level study whereas the FS was classified as a Feasibility level study. This change was driven by the Subpart 1300 requirement that a compliant Feasibility level TRS include a capital cost contingency allowance no greater than 10%, whereas the initial capital cost estimate for the FS included a more conservative allowance at approximately 15%.

All other technical analyses, design information, capital and operating cost information, economic analyses, permitting and legal assumptions, conclusions and recommendations are consistent between the TRS and the FS. Financial data is based on cost estimates as of December 31, 2020, as set forth in the FS, and has not been updated for current market conditions; these cost estimates may increase materially due to inflation, competition or unforeseen challenges at the Project site. Readers are encouraged to read the TRS and the Company's Current Report on Form 8-K filed with the SEC on June 8, 2021, which are available under the Company's profile on EDGAR. Readers are also encouraged to read the FS, which is available on the Company's website and under the Company's profile on SEDAR, for detailed information concerning the Project. The FS and TRS are intended to be read as a whole, and sections should not be read or relied upon out of context. See also "Regulatory Information" at the end of this presentation.

This presentation contains certain mineral reserve, production, costs, valuation, capitalization, trading data and similar information regarding certain other mineral projects and peer companies. Such data was derived from publicly available reports by such companies and other trade and industry sources. While the company believes such sources to be reliable, the company has not independently verified such information. Furthermore, information regarding mineral reserves, production and similar mineral project information for each company is based on estimates, assumptions and reporting standards applied to available data by each company and their reserve engineers in their respective reports, which may differ materially from the estimates, assumptions and reporting standards applied by us, and therefore may not be comparable among the companies presented. As a result, comparisons of such data made in this presentation, while considered reasonable at the time they are made, are subject to a variety of risks and uncertainties which could cause actual events or results of each company to differ materially from those reflected and there can be no assurance that we will be able to achieve similar results at similar stages of development.

Investors should be aware that the Letter of Interest from US EXIM is non-binding and conditional, and does not represent a financing commitment. A funding commitment is conditional upon completing the application, due diligence and underwriting process and receiving all required Project approvals. Additionally, funding under the DPA TIA is available only for the specified costs related to permitting, environmental baseline data monitoring, environmental and technical studies, and advancing construction readiness and is not available to fund certain corporate expenses.



### WHY PERPETUA RESOURCES?

World class gold-antimony project and national strategic asset

### World Class Gold Project<sup>1</sup>

4.8 Moz reserve ~460 Koz/yr in first 4 yrs Exploration upside

#### **Lowest Quartile Costs**<sup>1,2</sup>

Low strip ratio

Low-cost, clean hydro power

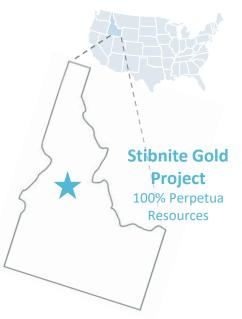
Antimony by-product credit

### **Restoring Brownfield Site**

Environmental solutions integrated into plan of operations

Re-establish fish migration and improve habitat conditions

### Idaho: A Premier Mining Jurisdiction



#### **Critical Mineral**

Only U.S. reserve of antimony<sup>3</sup>

Antimony is critical to national defense and clean energy future

#### **Government Interest**

~\$75 million Department of Defense Awards<sup>4</sup>

~\$1.8 billion indicative U.S EXIM financing<sup>5</sup>

#### **Next Catalysts**

✓ Jan '25 – Final Record of Decision

H1 '25 – Final Permits, Financing

2025 – Construction Decision

<sup>&</sup>lt;sup>1</sup>Based on the 2020 Feasibility Study ("FS") which is intended to be read as a whole, and sections should not be read or relied upon out of context. See Cautionary Note.

<sup>&</sup>lt;sup>2</sup>Based on the latest global all-in sustaining cost information available on the World Gold Council website, www.worldgoldcouncil.org (Source: Metals Focus Gold Mine Cost Service)

<sup>&</sup>lt;sup>3</sup>Source: U.S. Geological Survey, Mineral Commodity Report Summaries, January 2024

<sup>&</sup>lt;sup>4</sup>Includes Small Business Innovation Research Grants of \$200K, Defense Ordnance Technology Consortium Agreement of up to \$15.5 million and Defense Production Act Title III funding of \$59.2 million. See Cautionary Note.

<sup>5</sup>Based on a Letter of Interest from US EXIM, which indicated EXIM may be able to consider potential financing of up to \$1.8 billion based on the preliminary information submitted regarding expected U.S. exports and U.S. jobs supported by the Project. Any final commitment will be dependent on meeting EXIM's underwriting criteria, authorization process, finalization and satisfaction of terms and conditions. All final commitments must comply with EXIM policies as well as program, legal and eligibility requirements. See Cautionary Note.



Our goal is to transform an area abandoned after 100 years of mining activity into a national strategic asset for critical mineral and gold production through responsible mining and a sustainable approach to restore the environment for the benefit of all stakeholders.



### PERPETUA'S COMPETITIVE ADVANTAGE

The Stibnite Gold Project can deliver long term solutions and sustained value for all stakeholders

Only reserve of antimony in U.S.

"Perpetua's Stibnite-Gold Project produced antimony trisulfide for the U.S. ammunition industrial base during World War II and the Korean War, and it is the sole domestic geologic reserve of antimony that can meet Department of Defense (DoD) requirements."

- U.S. Department of Defense Press Release, December 19, 2022

Site restoration and legacy clean-up

Perpetua's vision to "Restore the Site" is embedded throughout the approved mine plan. Perpetua's approved plan to leave the site better than it is today includes:

- Removing legacy tailings and waste to improve water quality;
- Restoring miles of river habitat and opening miles of native fish habitat that have been blocked for over 80 years; and
- Providing a net benefit increase in wetland acres.

Low-cost gold production

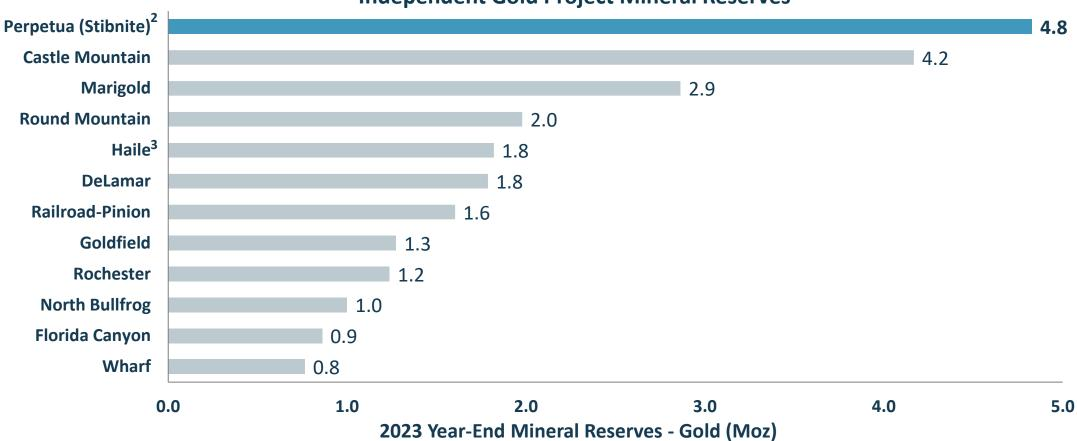
"The Project's exceptional grade and low strip ratio would place this Project in the lowest quartile of the global gold mining industry cost curve..."

- Stibnite Gold Project Feasibility Study, December 2020



### LARGEST INDEPENDENT<sup>1</sup> U.S. GOLD RESERVE





Source: Latest available company materials as of August 7, 2024.

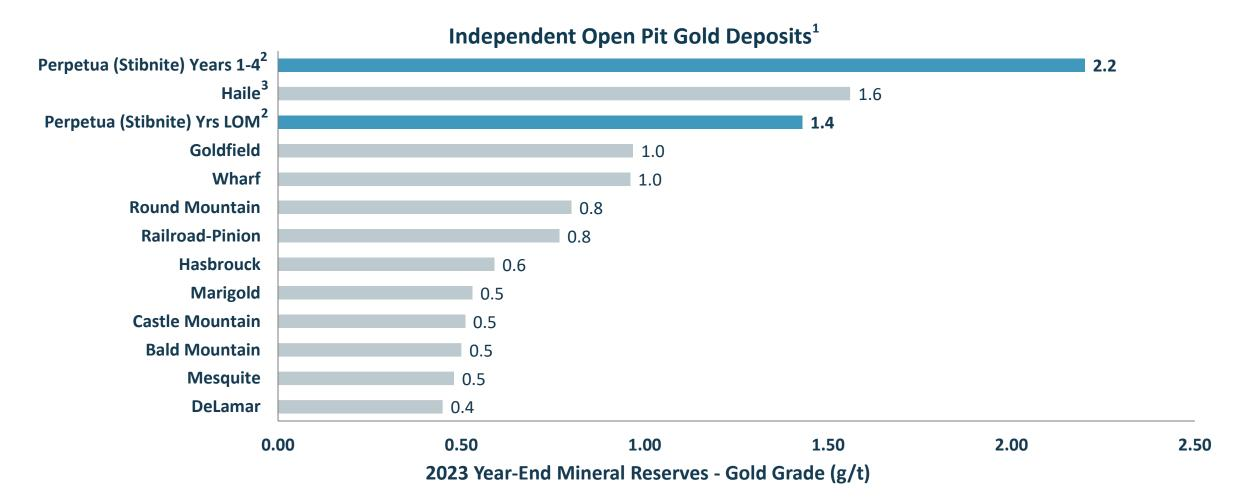
<sup>1.</sup> Independent refers to gold projects as not owned by Barrick or Newmont; Independent projects shown are from the lower 48 states in the U.S.

<sup>2.</sup> Based on the 2020 Feasibility Study (FS) which is intended to be read as a whole, and sections should not be read or relied upon out of context. The information in this presentation is subject to the assumptions, exclusions and qualifications contained in the FS. See "Regulatory Information" at the end of this presentation. For a summary of differences between the FS and TRS, see "Cautionary Note and Technical Disclosure" at the beginning of this presentation.

<sup>3.</sup> Open Pit Reserves only.



### HIGH-GRADE, OPEN PIT GOLD DEPOSIT



Source: Latest available company materials as of August 7, 2024.

<sup>1.</sup> Independent refers to gold projects as not owned by Barrick or Newmont; Independent projects shown are from the lower 48 states in the U.S.

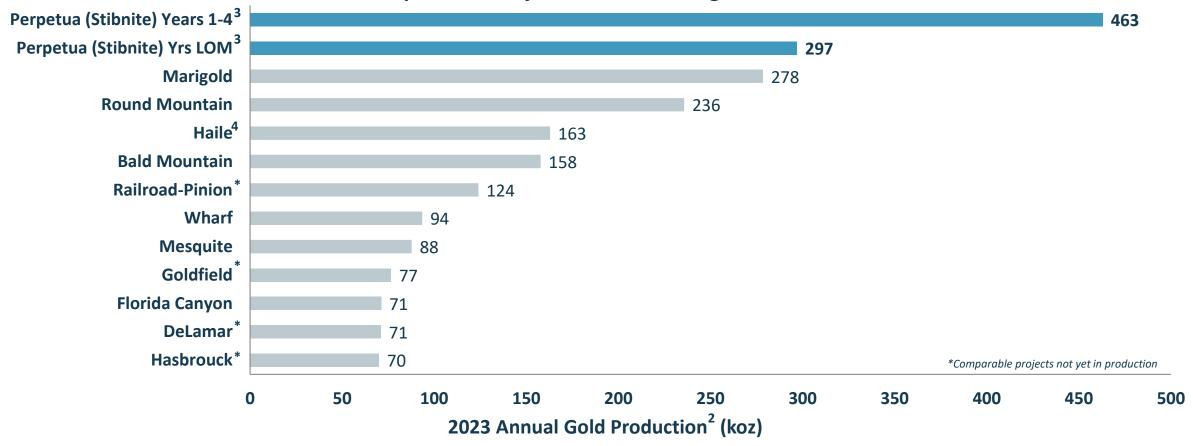
<sup>2.</sup> Based on the 2020 Feasibility Study (FS) which is intended to be read as a whole, and sections should not be read or relied upon out of context. The information in this presentation is subject to the assumptions, exclusions and qualifications contained in the FS. See "Regulatory Information" at the end of this presentation. For a summary of differences between the FS and TRS, see "Cautionary Note and Technical Disclosure" at the beginning of this presentation.

<sup>3.</sup> Open Pit Reserves only.



### POISED TO BE ONE OF LARGEST U.S. GOLD MINES

### **Independent Projects and Producing Gold Mines<sup>1</sup>**



Source: Latest available company materials as of August 7, 2024.

- 1. Independent refers to gold projects as not owned by Barrick or Newmont; Independent projects shown are from the lower 48 states in the U.S.
- 2. 2023 annual gold production for the peer group producing mines; future life-of-mine average annual production for the Railroad-Pinion, Goldfield, DeLamar, and Hasbrouck projects based on the most recent technical studies available; Perpetua (Stibnite) is based on estimated future production from the 2020 Feasibility Study.
- 3. Based on the 2020 Feasibility Study (FS) which is intended to be read as a whole, and sections should not be read or relied upon out of context. The information in this presentation is subject to the assumptions, exclusions and qualifications contained in the FS. See "Regulatory Information" at the end of this presentation. For a summary of differences between the FS and TRS, see "Cautionary Note and Technical Disclosure" at the beginning of this presentation.
- 4. Open Pit part of the project only.



## LOWEST QUARTILE ALL-IN SUSTAINING COSTS<sup>1</sup>

### **Among lowest cost North American developers...**

### ...and lowest cost relative to producers



### Valuable antimony by-product credit of \$70/oz over life of mine<sup>3</sup>

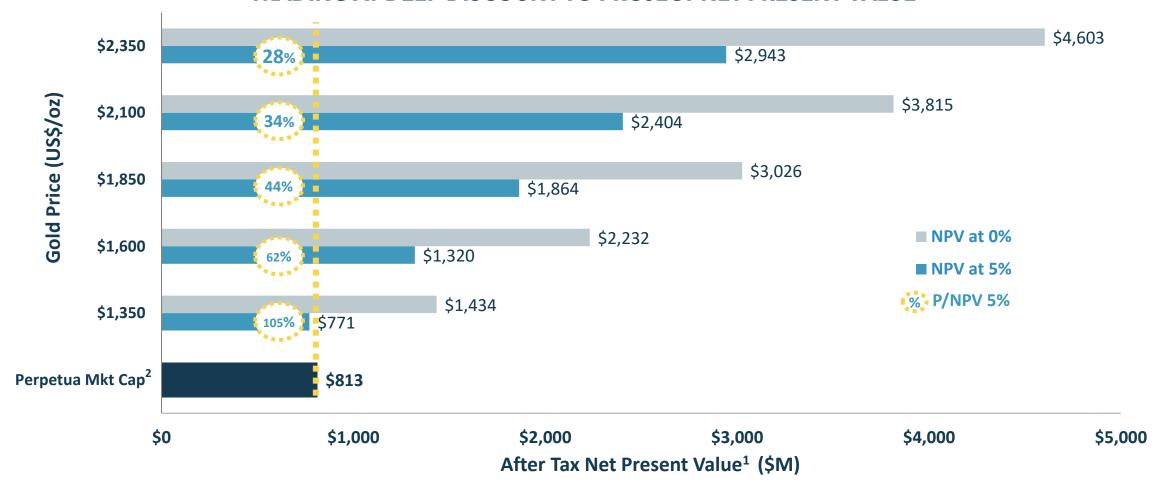
- 1. All-in Sustaining Cost ("AISC") is a non-GAAP measure. See "Non-GAAP measures" at the end of this presentation.
- 2. North American gold developer project all-in sustaining costs are based on the most recent available technical reports. North American gold producer all-in sustaining costs represent FY 2023 actuals from company reports and filings. All-in sustaining costs numbers are all presented net of by-products, for the exception of Skeena (Eskay Creek) presented on a co-product basis.
- 3. Based on the 2020 Feasibility Study (FS) which is intended to be read as a whole, and sections should not be read or relied upon out of context. The information in this presentation is subject to the assumptions, exclusions and qualifications contained in the FS. Perpetua financial data is based on cost estimates as of December 31, 2020, as set forth in the FS, and has not been updated for current market conditions; these cost estimates may increase materially due to inflation, competition or unforeseen challenges at the Project site. See "Regulatory Information" at the end of this presentation. For a summary of differences between the FS and TRS, see "Cautionary Note and Technical Disclosure" at the beginning of this presentation.

  Antimony by-product credit is calculated using antimony price of \$3.50/lb.



### DEEP DISCOUNT AND LEVERAGE TO GOLD PRICE

### TRADING AT DEEP DISCOUNT TO PROJECT NET PRESENT VALUE 1




<sup>1.</sup> Based on the 2020 Feasibility Study (FS) which is intended to be read as a whole and sections should not be read or relied upon out of context. The information in this presentation is subject to the assumptions, exclusions and qualifications contained in the FS. See "Regulatory Information" at the end of this presentation. For a summary of differences between the FS and TRS, see "Cautionary Note and Technical Disclosure" at the beginning of this presentation.

<sup>2.</sup> Perpetua Resources market cap based on fully diluted market cap using closing price as of January 3, 2025 (US\$11.08 share price and fully diluted shares of 73 million)



### RESTORING AN ABANDONED BROWNFIELDS SITE

### **ENVIRONMENTAL SOLUTIONS FUNDED THROUGH MINE DEVELOPMENT**



Early repair of the largest source of sedimentation



Pick up, reprocess, reuse and safely store 10.5M tons of tailings and spent ore



Re-establish fish migration and provide temporary and permanent river restoration

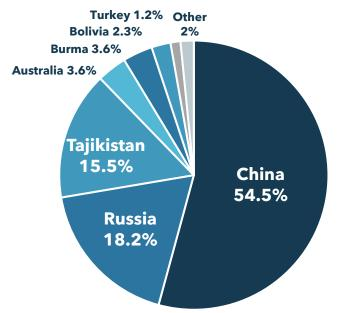


### ESTABLISHING A NATIONAL STRATEGIC ASSET

#### **ANTIMONY - IT'S CRITICAL**

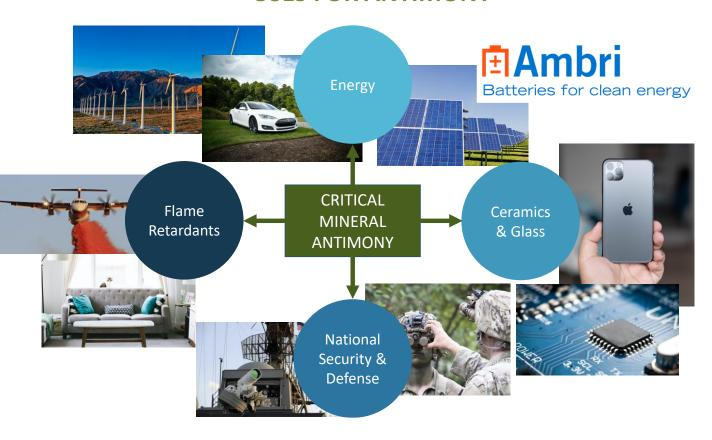
- ✓ Essential to economic and national security
- ✓ U.S. has no domestic mined production
- ✓ Clean energy & national defense applications
- ✓ China & Russia dominate the world supply (>70%)
- ✓ China to begin antimony export controls in 2024

#### **World Antimony 2022 Production (USGS)**



Other countries that produce less than 1% of global supply: Mexico, Iran, Vietnam, Kazakhstan, Guatemala, Pakistan, Canada

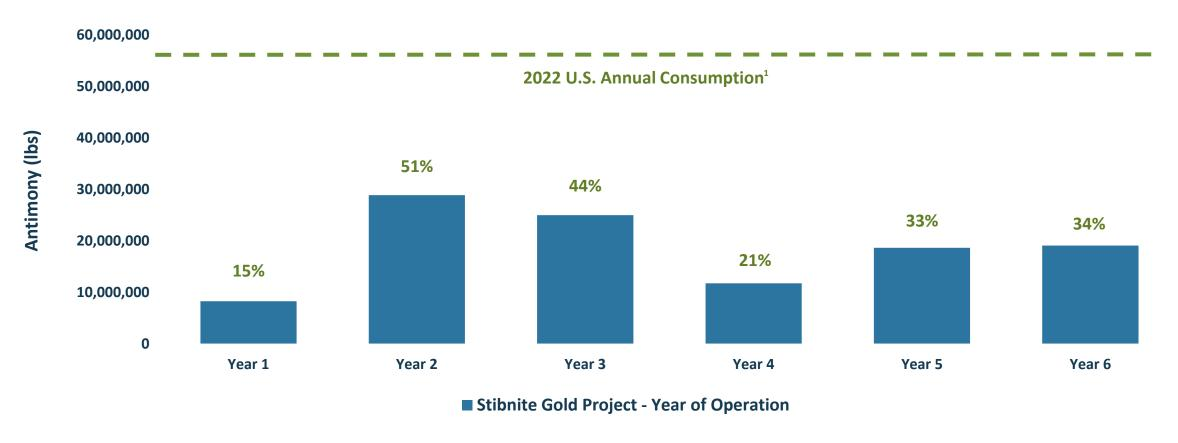
#### **USES FOR ANTIMONY**





### EXPECTED TO AVERAGE ~35% OF U.S. DEMAND<sup>1,2</sup>

### **Stibnite Gold Project Recovered Antimony**<sup>2</sup>



### Perpetua Resources plans to re-establish domestic antimony production, protecting America's future

<sup>1.</sup> Source: 2023 USGS Antimony commodity summary, January 2024

<sup>2.</sup> Based on the 2020 Feasibility Study (FS) which is intended to be read as a whole, and sections should not be read or relied upon out of context. The information in this presentation is subject to the assumptions, exclusions and qualifications contained in the FS. See "Regulatory Information" at the end of this presentation. For a summary of differences between the FS and TRS, see "Cautionary Note and Technical Disclosure" at the beginning of this presentation.

### WHOLE OF GOVERNMENT APPROACH



\$1.8

Billion<sup>1</sup>

Indication of up to \$1.8B from Export-import Bank Of The United States for Stibnite Gold Project financing



\$75

Million<sup>2</sup>

Critical minerals awards,
combined, to advance antimony
research, construction
readiness, permitting, and
engineering



U.S. Department of Defense

8+

**Years** 

Interagency permitting review with robust stakeholder engagement and improved environmental outcomes



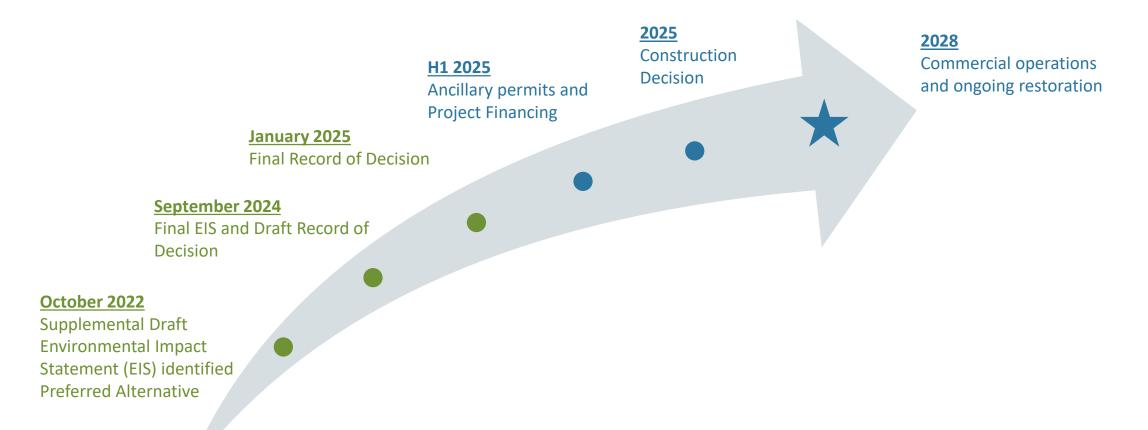
<sup>1.</sup> Based on a Letter of Interest from US EXIM, which indicated EXIM may be able to consider potential financing of up to \$1.8 billion based on the preliminary information submitted regarding expected U.S. exports and U.S. jobs supported by the Project. Any final commitment will be dependent on meeting EXIM's underwriting criteria, authorization process, finalization and satisfaction of terms and conditions. All final commitments must comply with EXIM policies as well as program, legal and eligibility requirements. See Cautionary Note.

2. Includes Small Business Innovation Research Grants of \$200K, Defense Ordnance Technology Consortium Agreement of up to \$15.5 million and Defense Production Act Title III funding of \$59.2 million. See Cautionary Note.



### PATH FORWARD FOR THE STIBNITE GOLD PROJECT\*

Remaining Ancillary Permits, Project Financing and Development Activities Anticipated in 2025



### Final Record of Decision authorizes Perpetua's proposed mine plan\*

<sup>\*</sup>See forward-looking statements at the beginning of this presentation. Based on the latest permitting agency schedules and management expectations.

### GAINING MOMENTUM WITH NEAR-TERM CATALYSTS

### **2024 Recap:**

- Announced Jon Cherry as new President & CEO (Mar 2024)
- Received up to \$1.8 billion indication for financing from U.S. EXIM (Mar 2024)
- Awarded additional \$34.4 million under the DPA (May 2024)
- China announces export controls on antimony (Aug, Dec 2024)
- Engaged advisors to assist evaluation of potential strategic and financing opportunities (Sep 2024)
- ✓ Final Environmental Impact Statement & Draft Record of Decision (Sep 2024)

### **Permitting & Development Milestones**<sup>1</sup>:

- Final Record of Decision (Jan 2025)
- Ancillary permits & financing (H1 2025)<sup>2</sup>
- Construction start (2025)
- Commercial operations, ongoing restoration (2028)

### **CEO Spotlight:**

- Joined Perpetua in March 2024
- 35+ years permitting, mine projects & operations experience in the United States
- "I look forward to advancing Perpetua's vision to restore an abandoned legacy mine site, responsibly develop one of the highest grade open-pit gold mines in the United States and support national security..."
- "This Final Record of Decision elevates the Stibnite Gold Project to an elite class of projects in America that have cleared NEPA."

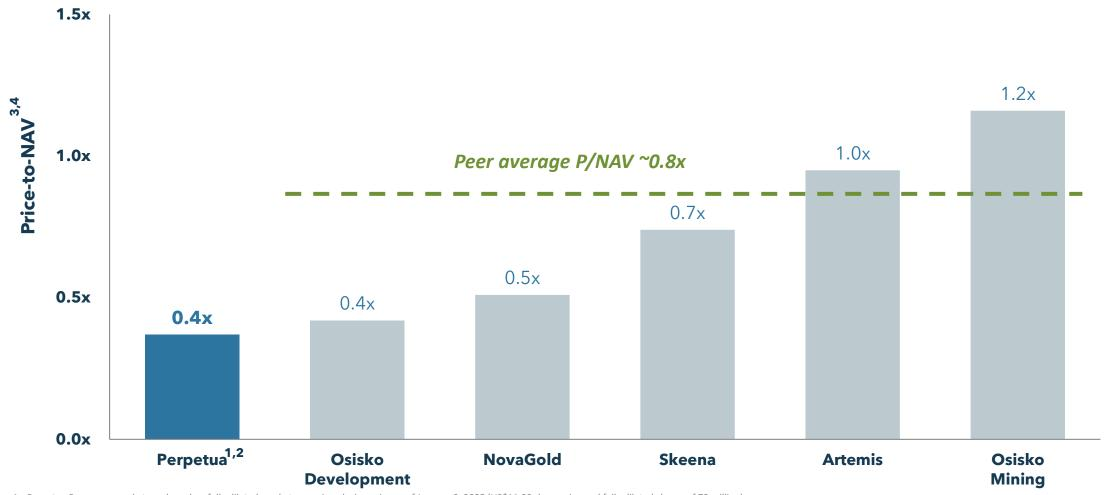


<sup>&</sup>lt;sup>1</sup> See forward-looking statements at the beginning of this presentation

<sup>&</sup>lt;sup>2</sup> Based on the latest permitting agency schedules and management expectations.

### VALUATION EXPECTED TO INCREASE THROUGH NEXT PHASE






<sup>1.</sup> Perpetua Resources market cap based on fully diluted market cap using closing price as of January 3, 2025 (US\$11.08 share price and fully diluted shares of 73 million)

<sup>2.</sup> Based on the 2020 Feasibility Study (FS) which is intended to be read as a whole and sections should not be read or relied upon out of context. The information in this presentation is subject to the assumptions, exclusions and qualifications contained in the FS. See "Regulatory Information" at the end of this presentation. For a summary of differences between the FS and TRS, see "Cautionary Note and Technical Disclosure" at the beginning of this presentation.

 $<sup>3. \ \</sup> NAV's\ based\ on\ after-tax\ NPV\ (5\%\ discount\ rate)\ based\ on\ last\ available\ NAV\ within\ $$^2,000/oz\ gold\ price\ and\ broker\ research.$ 

<sup>4.</sup> Market Caps based on January 3, 2025 closing stock prices. Peer reserves are bases on publicly available reports.

### A UNIQUE AMERICAN OPPORTUNITY



- ✓ Redeveloping one of largest, highest grade and lowest cost gold projects in the U.S.\*
- ✓ Superior project economics with ~15 year reserve life and <3 year payback period \*
- ✓ Establishing a national strategic asset with a critical mineral essential for national defense and the clean energy transition
- ✓ Located in stable mining jurisdiction with Idaho community and political support
- ✓ **Sustainable approach** to restoring the environment, improving a legacy, and creating value for all stakeholders
- ✓ Attractive valuation with significant near-term catalysts

<sup>\*</sup>Based on the 2020 Feasibility Study (FS) which is intended to be read as a whole and sections should not be read or relied upon out of context. The information in this presentation is subject to the assumptions, exclusions and qualifications contained in the FS. See "Regulatory Information" at the end of this presentation. For a summary of differences between the FS and TRS, see "Cautionary Note and Technical Disclosure" at the beginning of this presentation.



## Appendix



### RIGHT LEADERSHIP FOR THE NEXT PHASE

#### **EXECUTIVE TEAM**



**Jon Cherry**Board Director & CEO



Jessica Largent
Board Director & CFO



Mckinsey Lyon VP, External Affairs



Alan Haslam VP, Permitting



Michael Wright VP, Projects



**Laurel Sayer**Senior Advisor to CEO

#### **CORPORATE BOARD**



Marcelo Kim Chairman Paulson & Co



Andy Cole
Director
Former NovaGold &
Barrick



Bob Dean
Director
Former Allen &
Company



Laura Dove
Director
Former Ford Motor
Company, Secretary
for the Majority of the
U.S. Senate



Rich Haddock
Director
Former Barrick



Jeff Malmen
Director
Idaho Power, Former
Chief of Staff
Governor Otter



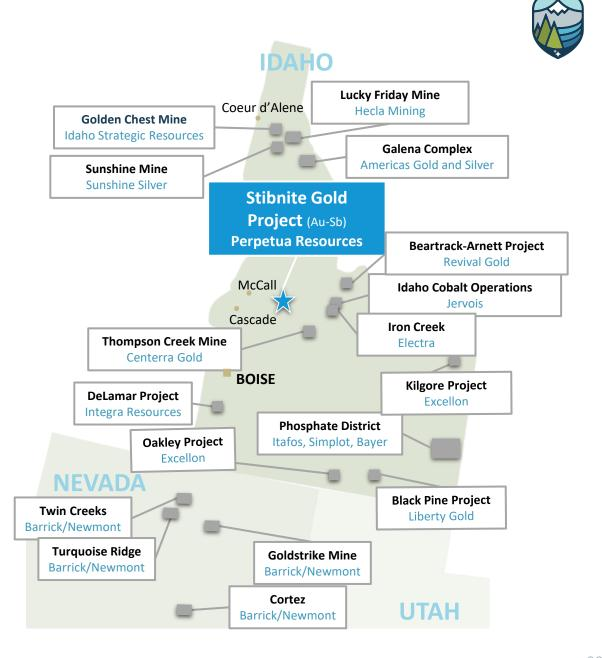
Chris Robison
Director
Former Newmont,
Rio Tinto Minerals
& Kennecott
Utah Copper



Alex Sternhell
Director
Sternhell Group,
Democrat Dpty. Staff
Director U.S. Senate
Cm. Banking

# IDAHO: A PREMIER MINING JURISDICTION

- Well-defined Permitting Process
- Substantial Community and Political Support
- Low Geopolitical Risk
- Strong infrastructure & low-cost power
- Talented & experienced workforce





### DEPARTMENT OF DEFENSE AWARDS

Critical minerals awards of up to \$75 million\* combined to advance antimony research, construction readiness, permitting, and engineering.

	ec antimony trisulfide	readiness
SBIR	DOTC	DPA Title III
Small Business Innovation Research Grant (SBIR)	Defense Ordnance Technology Consortium (DOTC)	Defense Production Act Title III (DPA)
\$200,000 (\$100,000 each)	Up to \$15.5 million	\$59.2 million
<ol> <li>Test existing samples of antimony trisulfide from the Project for development into military specification ("mil-spec")</li> <li>Study alternative processing opportunities to synthesize mil-spec from high purity antimony metal</li> </ol>	Obtain additional core samples from the Project site, conduct a pilot plant study to produce mil-spec antimony trisulfide, design a full-scale process circuit, and deliver a modular pilot plant for Department of Defense use.	Complete environmental and engineering studies necessary to obtain a Final EIS, a Final Record of Decision, and other ancillary permits.  Advance construction readiness.
Defense Logistics Agency & Small Business Innovation Research Lab	DOTC, U.S. Army	U.S. Air Force
	Small Business Innovation Research Grant (SBIR)  \$200,000 (\$100,000 each)  1) Test existing samples of antimony trisulfide from the Project for development into military specification ("mil-spec")  2) Study alternative processing opportunities to synthesize mil-spec from high purity antimony metal  Defense Logistics Agency & Small Business	Small Business Innovation Research Grant (SBIR)  \$200,000 (\$100,000 each)  Defense Ordnance Technology Consortium (DOTC)  Up to \$15.5 million  Obtain additional core samples from the Project for development into military specification ("mil-spec") Study alternative processing opportunities to synthesize mil-spec from high purity antimony metal  Defense Logistics Agency & Small Business  Defense Ordnance Technology Consortium (DOTC)  Up to \$15.5 million  Obtain additional core samples from the Project site, conduct a pilot plant study to produce mil-spec antimony trisulfide, design a full-scale process circuit, and deliver a modular pilot plant for Department of Defense use.


<sup>\*</sup>Includes Small Business Innovation Research Grants of \$200K, Defense Ordnance Technology Consortium Agreement of up to \$15.5 million and Defense Production Act Title III funding of \$59.2 million. See Cautionary Note.

### **IMPROVING A LEGACY**

# PLAN DESIGNED WITH POST MINING RESTORATION GOALS IN MIND, INCLUDING WILDLIFE, FISHERIES & DISPERSED RECREATION

- Create a self-sustaining natural environment
- Support healthy fish and wildlife population
- Significant concurrent reclamation & restoration
- Revegetation, reforestation & wetland mitigation
- Address historical impacts from legacy mining
- 10+ year post-operations closure period
- 25 years of water treatment estimated

Based on the 2020 Feasibility Study (FS) which is intended to be read as a whole and sections should not be read or relied upon out of context. The information in this presentation is subject to the assumptions, exclusions and qualifications contained in the FS. See "Regulatory Information" at the end of this presentation. For a summary of differences between the FS and TRS, see "Cautionary Note and Technical Disclosure" at the beginning of this presentation. See the section titled "Forward-Looking Statements" at the beginning of this presentation.





### PERMITTING - NEXT STEPS



**EIS**: Environmental Impact Statement

**DEIS**: Draft Environmental Impact Statement **PRO**: Plan of Restoration and Operations FEIS: Final Environmental Impact Statement

ROD: Record of Decision



### MINERAL RESOURCES & RESERVES<sup>1</sup>

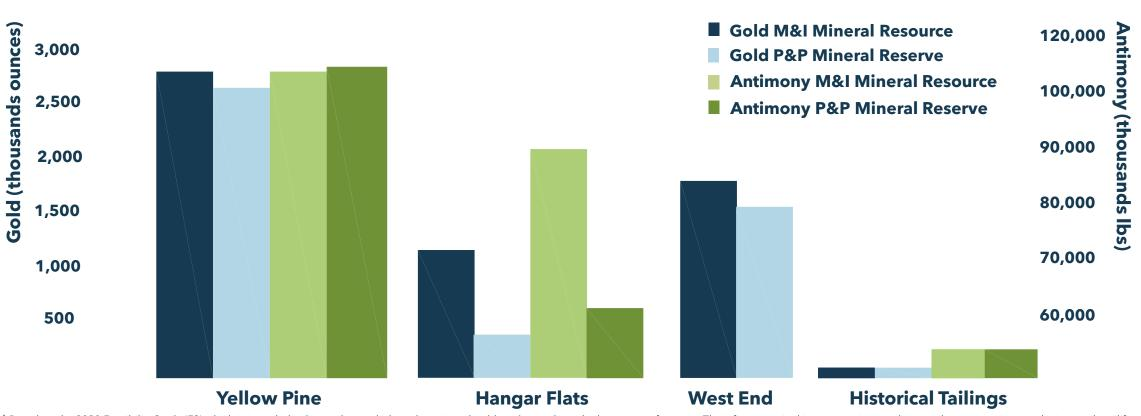
## Proven & Probable Mineral Reserves<sup>2</sup>: 4.8 Mozs Gold @1.43 g/t

148 Mlbs antimony at 0.06% contained in 104 Mt

3.500

Measured & Indicated Mineral Resources<sup>3</sup>: 6.0 Mozs Gold @1.42g/t

206 Mlbs antimony at 0.07% contained in 132 Mt



<sup>&</sup>lt;sup>1</sup> Based on the 2020 Feasibility Study (FS) which is intended to be read as a whole and sections should not be read or relied upon out of context. The information in this presentation is subject to the assumptions, exclusions and qualifications contained in the FS. See "Regulatory Information" at the end of this presentation. For a summary of differences between the FS and TRS, see "Cautionary Note and Technical Disclosure" at the beginning of this presentation. The Mineral Reserves are contained within the Mineral Resources.

<sup>&</sup>lt;sup>2</sup> Mineral Reserves were calculated using an Au price of \$1600/oz and Sb price of \$3.50/lb and variable cut off grade of 0.39-0.49 g/t Au. The Proven Mineral Reserves from the 2020 FS were reclassified as Probable Mineral Reserves for the TRS.

<sup>3</sup> Mineral Resources were calculated using a \$1250/oz Au price and sulfide cut off grade of 0.45 g/t Au and oxide COG of 0.4 g/t Au based on the 2020 Feasibility Study. Based on a gold price of \$1,500/oz in the TRS, Mineral Resources increased to 6.3Mozs @1.33 g/t using a sulfide cut off grade of 0.40 g/t Au and oxide cut off grade of 0.35 g/tAu. The Measured Mineral Resources from the 2020 FS were reclassified to Indicated Mineral Resources in the TRS due to differences in the S-K 1300 versus NI 43-101 Mineral Resources classification guidelines.

### **EXPLORATION UPSIDE\***

#### **EXPANSIVE LAND PACKAGE**

#### **EXISTING DEPOSITS:**

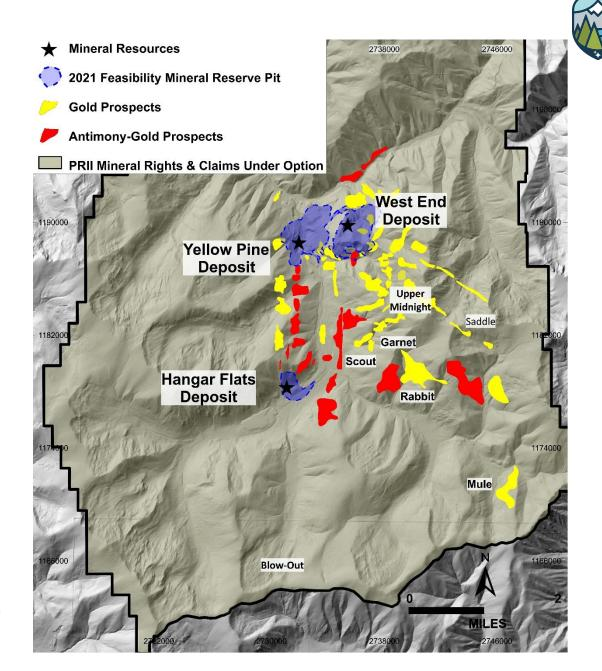
- Northeast of Yellow Pine Deposit
- Below Hangar Flats pit & Old Defense
   Minerals Exploration Act (DMEA) working area
- West End along strike and at depth

#### PRIORITY EXPLORATION TARGETS:

- High grade targets (Garnet, Scout, Upper Midnight)
- Bulk tonnage targets (Cinnamid-Ridgetop, Saddle-Fern, Rabbit)
- Undefined airborne targets (Mule, Salt & Pepper, Blow-out)

#### PIPELINE OF ANTIMONY-RICH TARGETS

\* Some of the prospects are conceptual in nature, there has been insufficient exploration to define a mineral resource and it is uncertain if further exploration will result in the target being delineated as a mineral resource. See the section titled "Forward-Looking Statements" at the beginning of this presentation.



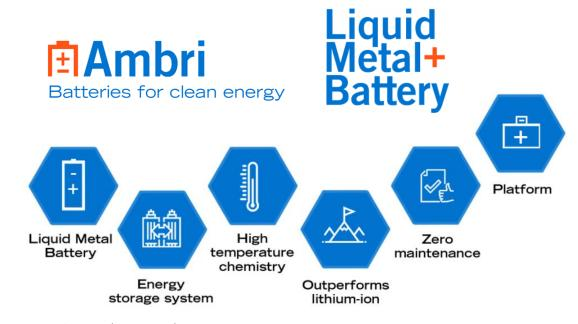
### PERPETUA TO POWER AMBRI'S LOW-COST BATTERY

TERV

Agreement to supply only responsible & domestically mined source of antimony for stationary, long duration, daily cycle energy storage enabling the transition to cleaner energy

#### SUPPLY AGREEMENT1:

- Current commitment of Perpetua's antimony can power over 13 GWh of energy storage or >8x the total additions to entire U.S. energy storage market in 2020
- Based on standard commercial terms with options for fixed pricing and higher volumes
- Partnering with Ambri to identify opportunities to reduce carbon emissions in operations through renewable energy combined with battery storage



Source: https://ambri.com/

### Redefining how modern mining companies can be part of climate change solutions

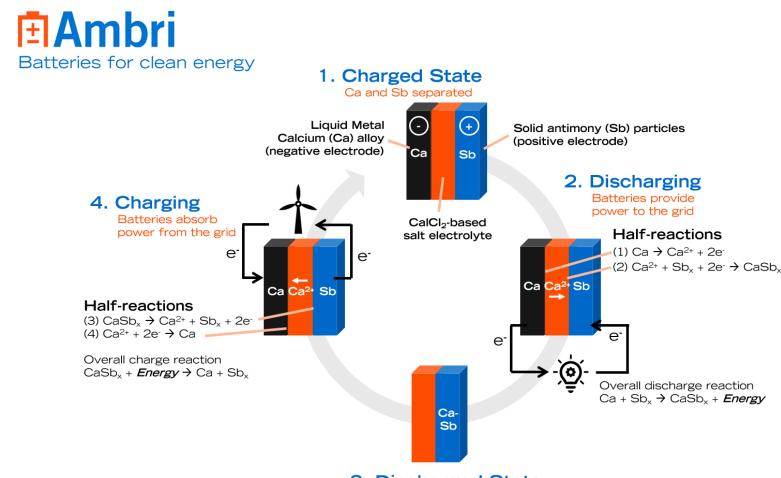
Subject to completion of the permitting process for the Project, commencement of commercial production of antimony, identification of one or more refiners to transform our antimony concentrate into antimony metal, and mutual
agreement on certain material terms, including volume and pricing. For additional information regarding the risks and uncertainties surrounding our supply agreement with Ambri, see "Forward-Looking Statements" at the beginning of
this presentation.



### ANTIMONY-BASED LIQUID METAL BATTERIES

#### **ABOUT AMBRI:**

- Combining technological innovation with commercial application to store energy longer, in a scalable way that will change the way power grids operate
- Low-cost battery comprised of a liquid calcium alloy anode, a molten salt electrolyte and a cathode comprised of solid particles of antimony



Source: https://ambri.com/

3. Discharged State

Ca and Sb form an intermetallic alloy



#### **FLOW SHEET**

#### **Dore metallurgical recoveries**

- Gold at 68% 91% (88.9% average)
- Silver at 23.2% Average

#### Antimony concentrate metallurgical recoveries 1, 2

- Antimony at 84% 91% (89.5% average)
- Gold at 1% 2%
- Silver at 59% -65%

#### High-grade antimony concentrate (Sb 55-65%)

• Low levels of impurities = no penalties

### Gold and silver likely by-product payables in Sb concentrates

#### **Potential Antimony processing options include**

- Conventional pyrometallurgical (smelting and roasting)
- Hydrometallurgical (solvent extraction)
- Bench and pilot scale testing indicates both options are viable processes for Sb concentrates

Based on the 2020 Feasibility Study (FS) which is intended to be read as a whole and sections should not be read or relied upon out of context. The information in this presentation is subject to the assumptions, exclusions and qualifications contained in the FS. See "Regulatory Information" at the end of this presentation. For a summary of differences between the FS and TRS, see "Cautionary Note and Technical Disclosure" at the beginning of this presentation

Crushing, SAG & Ball Milling **Antimony** High Sb Stibnite Flotation Concentrate Sulfide Low Sb **Pyrite Flotation** Sulfide Oxide Transitional POX Residuals Gold Leach Electrowinning Dore

<sup>&</sup>lt;sup>1</sup> Reporting LOM averages by ore type

<sup>&</sup>lt;sup>2</sup> Excluding historical tailings



### FEASIBILITY STUDY – HIGHLIGHTS<sup>1</sup>

Component	Early Production Years 1-4	Life-of-Mine Years 1-15				
Total Recovered Gold	1,853 koz	4,238 koz				
Total Recovered Antimony	74 Mlbs	115 Mlbs				
Average Annual Recovered Gold	463 koz/yr	297 koz/yr				
Cash Costs Net of By-Product Credits <sup>2</sup>	\$328/koz	\$538/koz				
All-in Sustaining Costs Net of By-Product Credits <sup>2</sup>	\$438/koz	\$636/koz				
Initial Capital including Contingency	\$1,263 million					
\$1,600/oz gold - \$20/oz silver - \$3.50/lb antimony						
After-Tax Net Present Value at 5% Discount Rate <sup>3</sup>	\$1,320 million					
Annual Average EBITDA <sup>2</sup>	\$566 million	\$292 million				
Annual Average After Tax Free Cash Flow <sup>2,3</sup>	\$500 million	\$242 million				
After Tax Internal Rate of Return <sup>3</sup>	22.3%					
After Tax Payback Period <sup>3</sup>	2.9 years					
\$1,850/oz gold - \$24/oz silver - \$3.50/lb antimony						
After-Tax Net Present Value at 5% Discount Rate <sup>3</sup>	\$1,864 million					
Annual Average EBITDA <sup>2</sup>	\$678 million	\$360 million				
Annual Average After Tax Free Cash Flow <sup>2,3</sup>	\$584 million	\$295 million				
After Tax Internal Rate of Return <sup>3</sup>	27.7%					
After Tax Payback Period <sup>3</sup>	2.5 years					

#### Notes:

- In this presentation, "M" = million, "k" = thousand, all amounts in US\$, gold and silver reported in troy ounces ("oz")
- 2. Cash costs, All-in Sustaining Costs, EBITDA and After Tax Free Cash Flow are non-GAAP measures. See "Non-GAAP measures" at the end of this presentation.
- 3. The FS assumes 100% equity financing of the Project.

Based on the 2020 Feasibility Study (FS) which is intended to be read as a whole and sections should not be read or relied upon out of context. The information in this presentation is subject to the assumptions, exclusions and qualifications contained in the FS. Financial data is based on cost estimates as of December 31, 2020 as set forth in the FS, and has not been updated for current market conditions; these cost estimates may increase materially due to inflation, competition or unforeseen challenges at the Project site. See "Regulatory Information" at the end of this presentation. For a summary of differences between the FS and TRS, see "Cautionary Note and Technical Disclosure" at the beginning of this presentation.



### FEASIBILITY STUDY - CAPITAL COST SUMMARY

Area	Detail	Initial CAPEX (M \$)	Sustaining CAPEX (M \$)	Closure CAPEX (M \$) <sup>(2)</sup>	Total CAPEX (M \$)
Direct Costs	Mine Costs (1)	84	119	-	203
	Processing Plant	433	49	-	483
	On-Site Infrastructure	191	84	-	275
	Off-Site Infrastructure	116	-	-	116
Indirect Costs		233	-	-	233
Owner's Costs		38	-	-	38
Offsite Environment	al Mitigation Costs	14	-	-	14
Onsite Mitigation, Monitoring and Closure Costs <sup>(2)</sup>		3	23	98	125
Total CAPEX without	Contingency <sup>(3)</sup>	1,113	275	98	1,487
Contingency		150	20	1	171
Total CAPEX with Co	ntingency <sup>(3)</sup>	1,263	296	99	1,658

#### Notes:

- 1. Initial mining CAPEX includes environmental remediation costs.
- Closure and mitigation assume self-performed costs, which will differ for those assumed for financial assurance calculations required by regulators. Costs include stream and wetland restoration and reclamation costs.
- 3. Numbers have been rounded and may not sum correctly.

Based on the 2020 Feasibility Study (FS) which is intended to be read as a whole and sections should not be read or relied upon out of context. The information in this presentation is subject to the assumptions, exclusions and qualifications contained in the FS. Financial data is based on cost estimates as of December 31, 2020 as set forth in the FS, and has not been updated for current market conditions; these cost estimates may increase materially due to inflation, competition or unforeseen challenges at the Project site. See "Regulatory Information" at the end of this presentation. For a summary of differences between the FS and TRS, see "Cautionary Note and Technical Disclosure" at the beginning of this presentation.



### FEASIBILITY STUDY - OPERATING COST SUMMARY

Total Duaduation Cost Itam	Years 1-4		Life of Mine	
Total Production Cost Item	(\$/t milled)	(\$/oz Au)	(\$/t milled)	(\$/oz Au)
Mining	9.71	156	8.22	205
Processing	13.13	211	12.76	318
G&A (including Water Treatment)	3.54	57	3.43	85
Cash Costs Before By-Product Credits	26.38	424	24.41	608
By-Product Credits	(5.99)	(96)	(2.81)	(70)
Cash Costs After of By-Product Credits	20.40	328	21.60	538
Royalties	1.69	27	1.09	27
Refining and Transportation	0.46	7	0.24	6
Total Cash Costs <sup>1</sup>	22.54	362	22.94	571
Sustaining CAPEX	4.64	75	2.83	70
All-In Sustaining Costs <sup>1</sup>	27.23	438	25.54	636
Reclamation and Closure <sup>2</sup>	-	-	0.95	24
Initial (non-sustaining) CAPEX <sup>3</sup>	-	-	11.65	290
All-In Costs	-	-	38.14	950

#### Notes:

- Cash costs and All-in Sustaining Costs are non-GAAP measures.
   See "Non-GAAP measures" at the end of this presentation.
- 2. Defined as non-sustaining reclamation and closure costs in the post-operations period.
- 3. Initial Capital includes capitalized preproduction.

Based on the 2020 Feasibility Study (FS) which is intended to be read as a whole and sections should not be read or relied upon out of context. The information in this presentation is subject to the assumptions, exclusions and qualifications contained in the FS. Financial data is based on cost estimates as of December 31, 2020 as set forth in the FS, and has not been updated for current market conditions; these cost estimates may increase materially due to inflation, competition or unforeseen challenges at the Project site. See "Regulatory Information" at the end of this presentation. For a summary of differences between the FS and TRS, see "Cautionary Note and Technical Disclosure" at the beginning of this presentation.



## ANNUAL AFTER-TAX CASH FLOW (@ \$1,850 GOLD PRICE)1



<sup>1.</sup> Based on the 2020 Feasibility Study (FS) which is intended to be read as a whole and sections should not be read or relied upon out of context. The information in this presentation is subject to the assumptions, exclusions and qualifications contained in the FS. Financial data is based on cost estimates as of December 31, 2020 as set forth in the FS, and has not been updated for current market conditions; these cost estimates may increase materially due to inflation, competition or unforeseen challenges at the Project site. See "Regulatory Information" at the end of this presentation. For a summary of differences between the FS and TRS, see "Cautionary Note and Technical Disclosure" at the beginning of this presentation.

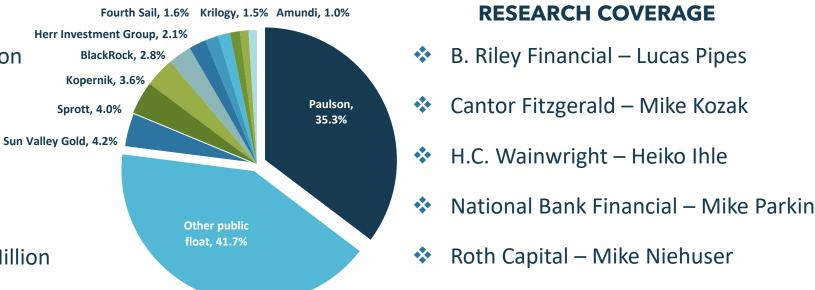


### SUPPORTIVE SHAREHOLDER BASE

#### **SHAREHOLDERS**\*\*

#### **CAPITAL STRUCTURE**\*

- Issued & Outstanding 70.17 Million
- **Options** 0.95 Million
- Share Units 2.26 Million
- Fully Diluted 73.37 Million
- Estimated Cash Balance ~\$44.8 Million



Condire, 1.2% Earth Resources Investments, 1.0%

<sup>\*\*</sup>Based on most recent shareholder filings, percentages reflect common shares outstanding as of September 30, 2024 and the additional 3.4M shares sold through the equity offering in November 2024.



<sup>\*</sup>Capital structure estimate has been adjusted for the net proceeds (\$33.6M) from the November 2024 equity offering and cash & equivalents as of September 30, 2024.



### REGULATORY INFORMATION

The FS was compiled by M3 Engineering & Technology Corporation ("M3") in accordance with NI 43-101 under the direction of independent qualified persons (as defined in NI 43-101) ("Independent QPs"). Independent QPs for the FS include: Richard Zimmerman, SME-RM (onsite and offsite infrastructure, cost estimating and financial modeling) and Art Ibrado, P.E. (mineral processing) with M3; Garth Kirkham, P.Geo. (mineral resources) with Kirkham Geosystems Ltd.; Christopher Martin, C.Eng. (metallurgy) with Blue Coast Metallurgy Ltd.; Grenvil Dunn, C.Eng. (hydrometallurgy) with Hydromet WA (Pty) Ltd.; Christopher Martin, C.Eng. (mineral reserves) and Scott Rosenthal P.E. (mine planning) with Value Consulting, Inc.; and Peter Kowalewski, P.E. (tailings storage facility and closure) with Tierra Group International, Ltd.

The TRS was compiled by M3 in compliance with Subpart 1300 promulgated by the SEC under the direction of Independent Qualified Persons (as defined in Subpart 1300) ("QPs"). QPs for the TRS include: Richard Zimmerman, SME-RM (onsite and offsite infrastructure, cost estimating, mineral processing, financial modeling) with M3; Garth Kirkham, P.Geo. (mineral resources) with Kirkham Geosystems Ltd.; Christopher Martin, C.Eng. (metallurgy) with Blue Coast Metallurgy Ltd.; Grenvil Dunn, C.Eng. (hydrometallurgy) with Hydromet WA (Pty) Ltd.; Scott Rosenthal P.E. (mine planning and mineral reserves) with Value Consulting, Inc.; and Peter Kowalewski, P.E. (tailings storage facility and closure) with Tierra Group International, Ltd.

The material scientific and technical information in respect of the Project in this presentation, unless otherwise indicated, is based upon information contained in the FS, with notable differences between the FS and the TRS identified. Readers are encouraged to read the TRS and the Company's Current Report on Form 8-K filed with the SEC on January 3, 2021, as amended by the Company's Current Report on Form 8-K/A filed with the SEC on June 8, 2022, which are available under the Company's profile on EDGAR. Readers also are encouraged to read the FS, which is available under the Company's profile on SEDAR and on the Company's website, for detailed information concerning the Project. All disclosure contained in this presentation regarding the mineral reserves and mineral resource estimates and economic analysis on the property is fully qualified by the full disclosure contained in the FS and the TRS. The FS and TRS are intended to be read as a whole and sections should not be read or relied upon out of context.

Financial data is based on cost estimates as of December 31, 2020 as set forth in the FS, and has not been updated for current market conditions; these cost estimates may increase materially due to inflation, competition or unforeseen challenges at the Project site.

Information of a scientific or technical nature in this presentation has been approved by Christopher Dail, AIPG CPG #10596, Exploration Manager for Perpetua Resources Idaho, Inc. and a qualified person (as defined in NI 43-101 and as defined in Subpart 1300).

All mineral resources have been estimated in accordance with CIM definitions, with notable differences to Subpart 1300 identified. Mineral resources are reported in relation to a conceptual pit shell to demonstrate potential for economic viability, as required under NI 43-101; mineralization lying outside of these pit shells is not reported as a mineral resource. Mineral resources are not mineral reserves and do not have demonstrated economic viability. Mineral resource estimates include inferred mineral resources that are considered too speculative geologically to have economic considerations applied to them that would enable them to be categorized as mineral resources. It is reasonably expected that the majority of inferred mineral resources could be upgraded to indicated mineral resources.

The mineral resources and mineral reserves at the Stibnite Gold Project are contained within areas that have seen historic disturbance resulting from prior mining activities. In order for the Company to advance its interests at the Stibnite Gold Project, the Project will be subject to a number of federal, state and local laws and regulations and will require permits to conduct its activities.

#### **OTHER**

See also "Cautionary Note" at the beginning of this presentation.

Certain monetary amounts, percentages and other figures included in this presentation have been subject to rounding adjustments. Certain other amounts that appear in this presentation may not sum due to rounding.



### **NON-GAAP MEASURES**

#### **NON-GAAP MEASURES**

To provide investors with additional information in connection with our results as determined in accordance with generally accepted accounting principles in the United States ("GAAP"), we disclose certain projected non-GAAP financial measures. The projected non-GAAP financial measures include Cash Costs, EBITDA, All-in Sustaining Costs and After-Tax Free Cash Flow estimates and related calculations as published in the Company's 2020 Feasibility Study.

#### 1. Cash Costs and All-in Sustaining Costs (AISC)

Cash Costs is a non-GAAP metric defined as the sum of cash operating costs (mining, processing, G&A), by-product credits, refining and transportation costs and royalties and is used to evaluate the Company's future operating performance and provide visibility into the economics of our future mining operations.

All-in Sustaining Costs (AISC) is a non-GAAP metric defined as the sum of cash costs (from above), sustaining capital costs and non-revenue-based taxes (i.e. property tax) and is used to evaluate the Company's future operating performance and the ability to generate cash flow from operations.

#### 2. EBITDA

Earnings before interest, taxes and depreciation and amortization (EBITDA) is a non-GAAP metric is generated from adding back taxes, interest, depreciation to net income and is used to evaluate the Company's future operating performance.

#### 3. After-Tax Free Cash Flow (FCF)

After-Tax Free Cash Flow (FCF) is a non-GAAP metric and is defined as net cash provided from operating activities less capital expenditures and less taxes and is used to evaluate the Company's future operating performance and ability to generate excess cash flow but it does not entirely represent cash available for discretionary expenditures due to the fact that the measure does not deduct the payments required for debt service and other items.

We believe the projected non-GAAP financial measures included in this presentation provide readers with additional meaningful comparisons between the Company's 2020 Feasibility Study and its peer companies. These projected non-GAAP financial measures are not historical measures of financial performance and are not presented in accordance with GAAP. They may exclude items that will be significant in understanding and assessing our financial results. Therefore, these measures should not be considered in isolation or as an alternative or superior to GAAP measures. You should be aware that our presentation of these measures may not be comparable to similarly-titled measures used by other companies. The projected non-GAAP measures included in this presentation cannot be reconciled to comparable GAAP measures without unreasonable effort.

The non-GAAP financial measures included in this presentation are projections based on the 2020 Feasibility Study. They are forward-looking statements and remain subject to the risks and uncertainties set forth in the section titled "Forward-Looking Statements" at the beginning of this presentation.

See the 2020 Feasibility Study for additional information regarding the non-GAAP financial measures included in this presentation. The economic model described in the 2020 Feasibility Study is not a true cash flow model as defined by financial accounting standards but rather a representation of Project economics at a level of detail appropriate for a feasibility study level of engineering and design.